BETHLEHEM PUBLIC LIBRARY

BOARD MEETING DESIGN UPDATE



August 14th, 2023



AGENDA

Design Update

Recap of Community Sessions & Survey

The "Whys"

Community Addition Meeting Space size

Cost

Next Steps

DESIGN UPDATE



Project Purpose.

KH0

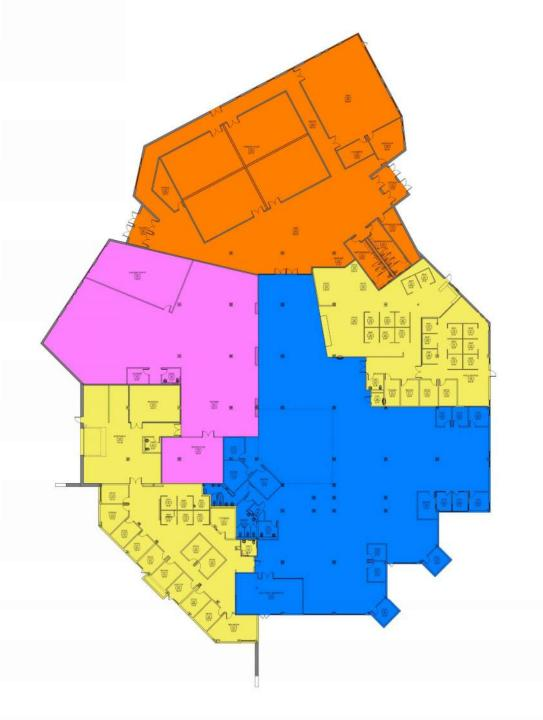
To position the Bethlehem Public Library as a community resource that is accessible to all, offering modern programming in a mindful environment that's nestled within the fabric of the community.

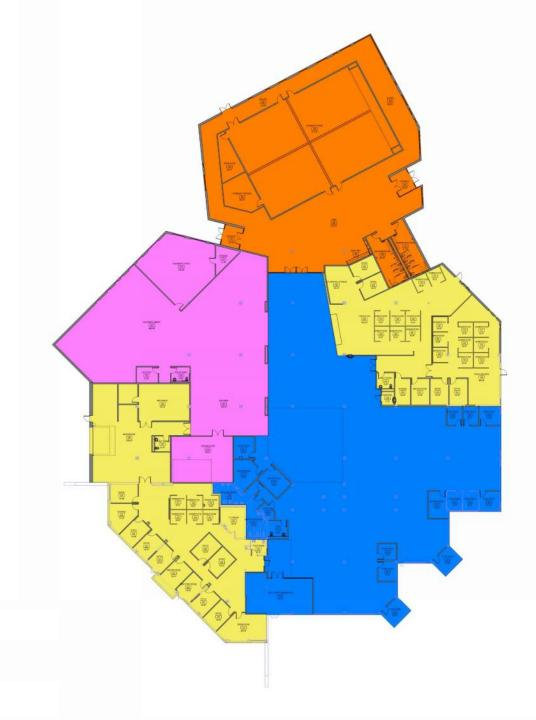
Designed in a way that's welcoming, simple to navigate, modern, and adaptable to a variety of programs, both inside the library and throughout the site.

Optimizing the library so that both patrons and staff have cohesive environments to suit their evolving needs, and to support the next generation of collaboration, discovery, and learning.

Slide 4







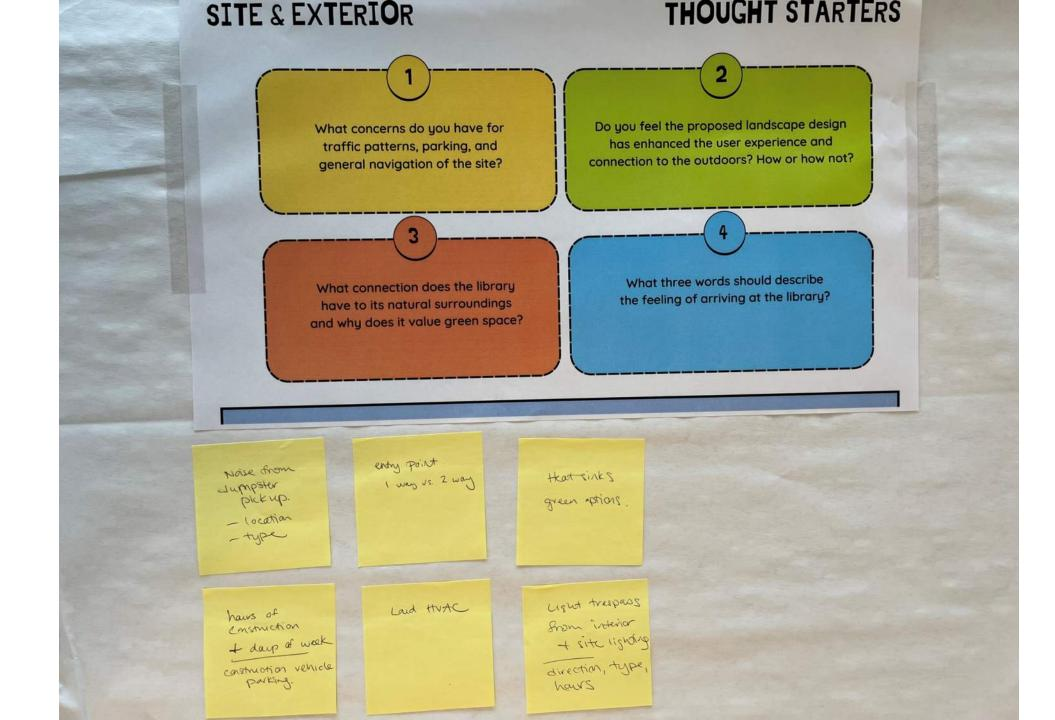
RECAP OF COMMUNITY SESSIONS & SURVEY

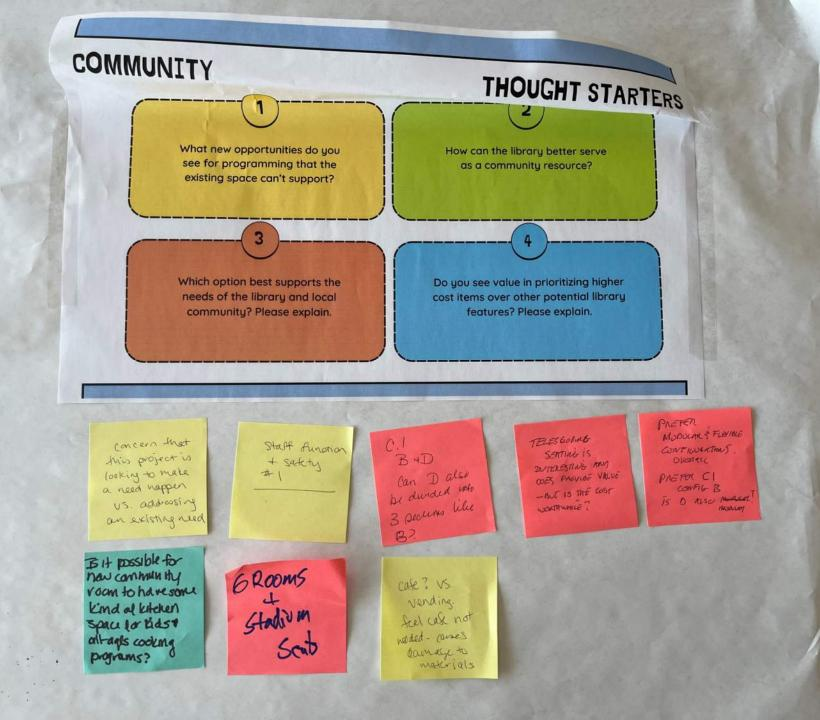
Guiding Principles Critical to success Create a **safer** exterior environment that is more **accommodating** to patrons and library activities, has clear vehicle and pedestrian traffic patterns, and a more **prominent entry**.

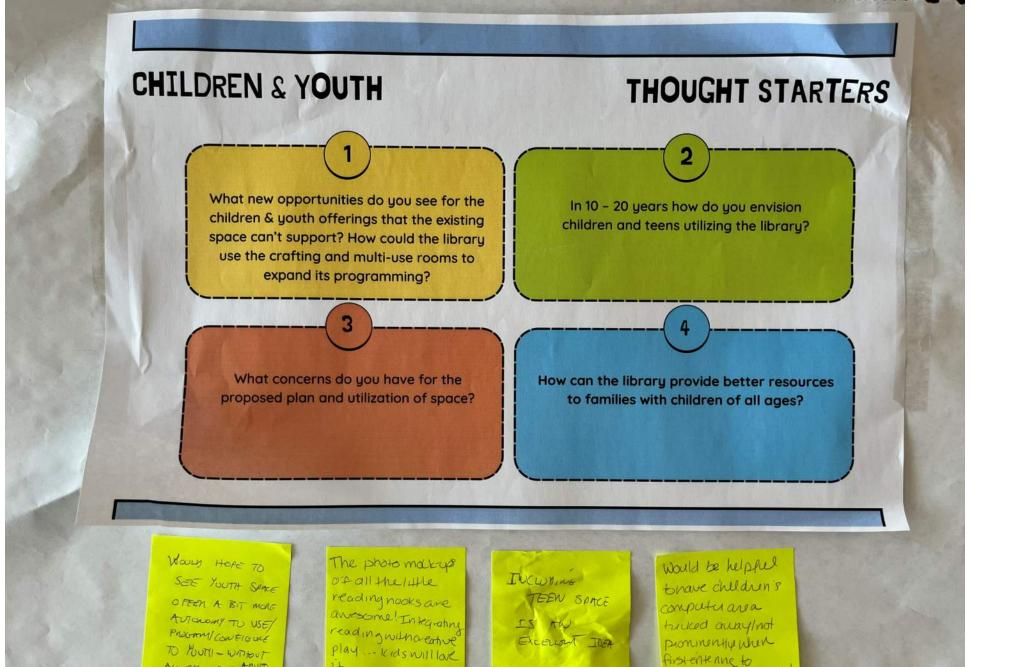
To be considered the port in a storm **RESOURCE** for our community members, and a valued **community support partner**.

Create an easily accessible addition that caters to the library and community **program needs** and accommodates multifunctional, **flexible** spaces and increases patron **capacity up to 400 for 250**.

Providing adequate space to ensure that multiple demographic needs of patrons are accommodated in functional spaces customized to their intended use and program needs, while cohesively integrating efficient employee operational spaces.

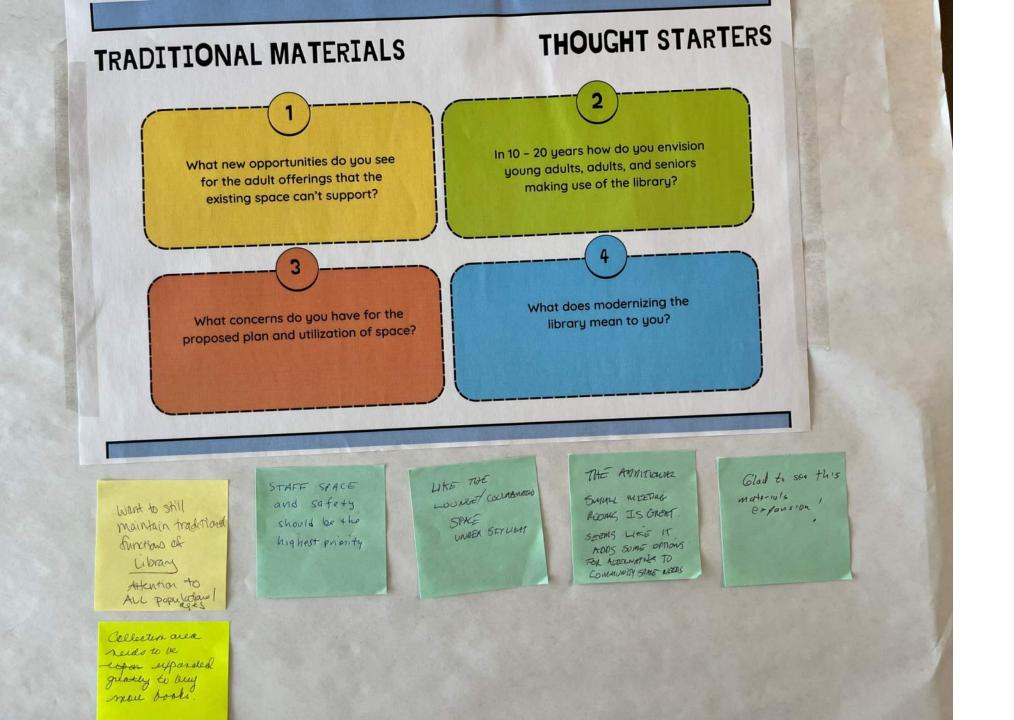






incohasize the books/ make space mousetc.

ALWAYS NEANS FRUITING



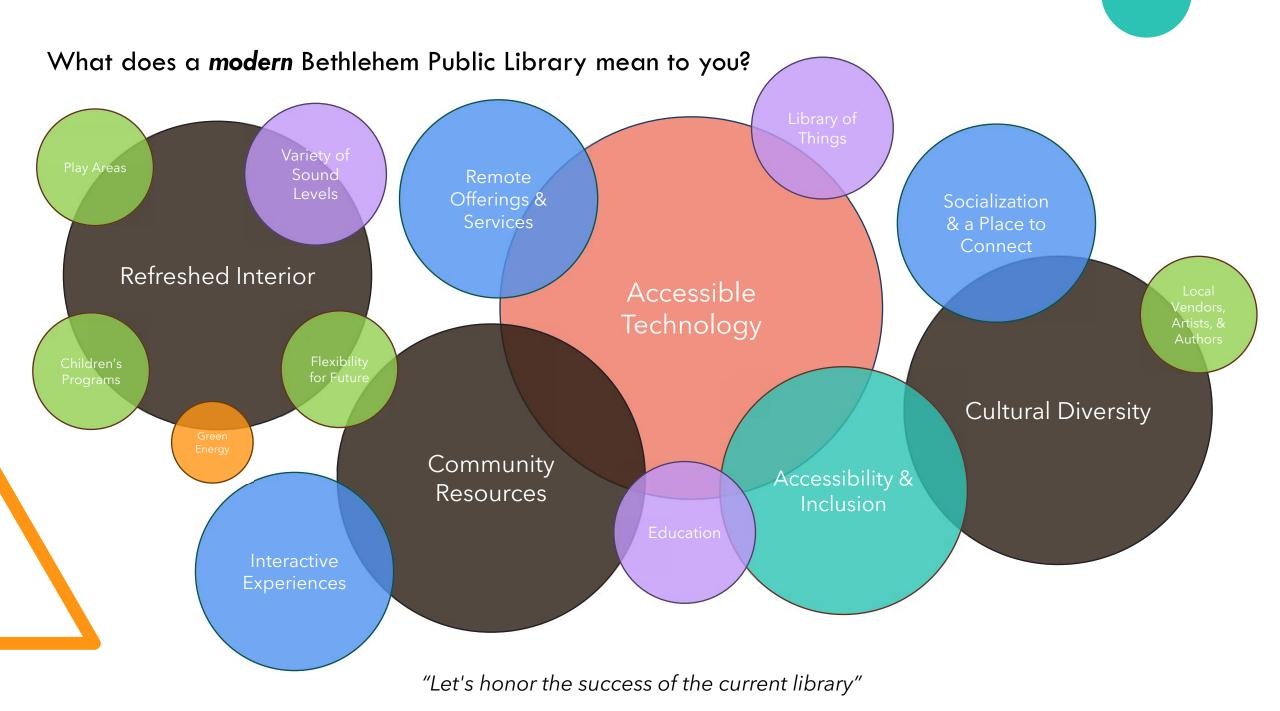
Who is the Bethlehem Public Library Community? Adults Albany Residents Artists Bethlehem Residents **Board Members Business Owners** Children College Students *Community Groups* Delmar Residents Disabled Individuals Educators Families Grandparents **Glenmont Residents** High Schoolers Immigrants Local Schools Parents Professionals Refugees Retirees Teens **Tutors** Seniors Slingerlands Residents Staff Volunteers




Imagine Bethlehem Public Library as a close friend. Think about their struggles and joys of the past, what their hopes and dreams for the future are, what do they want to become?



plentiful available programming focus friend consistent evolving thoughtful easy offered caring old informative reading interesting programs thinking supportive flexible modern interactive help responsive good useful engaging pandemic great trying familiar knowledgeable Community best comfortable library efficient place access center inclusive Welcoming adaptable staff forward people books quiet family COZY needs hub reliable open dependable Creative bright knowledge keep adults learning fun calm everyone open-minded Space inviting resources resourceful peaceful clean welcome kind frienc progressive positive new dated current diverse accepting innovative safe trustworthy accessible comforting gathering love engaged dedicated convenient



THE WHYS



1. Address outdated and aging components of the Library facility.

- a) The last significant update was around 50 years ago.
- b) There is some presence of asbestos which puts limitations on some maintenance needs.
- c) The mezzanine level is not suitable for public, or staff needs.

2. Add in-demand space for Library users.

- a) Patrons are routinely turned away from the limited meeting and study rooms.
- b) Meeting space / popular Library programs are limited to 100 people.
- c) Improve performance space functionality.

- 3. Add in-demand collections space and improve Library function.
 - a) Bethlehem Public Library's circulation is the higher in the Upper Hudson Library System.
 - b) Children's area is often crowded and limited in terms of offerings. Teen area is lacking dedicated space.
 - c) Properly address curbside pickup function.
 - d) Improve and expand staff space for better workflow, safety, efficiency, and adequacy.

4. Enhance accessibility of the Library facility & resources.

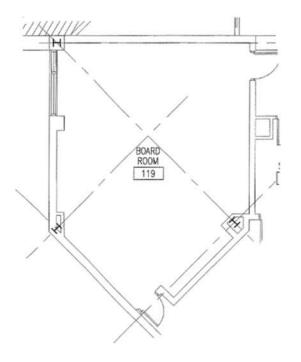
- a) Improve accessibility to and within the facility to the spaces as well as to resources
- b) Improve parking area safety and add parking spaces
- c) Reduce distance between parking and entry
- d) Improve sense of arrival and wayfinding

- 5. Enhance the Library's environmental sustainability footprint.
 - a) Increase energy efficiency leading to operational savings
 - b) Update the green space around the Library and preserve the parklike feel
 - c) Modernize site utilities to improve Library as a "good neighbor"

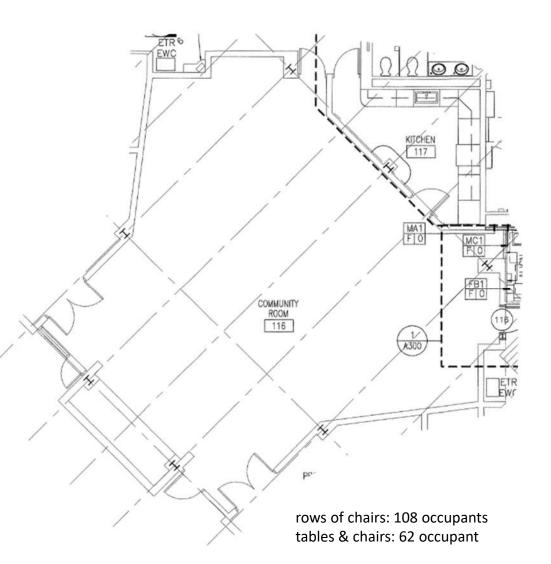
COMMUNITY ADDITION

Existing Community Spaces

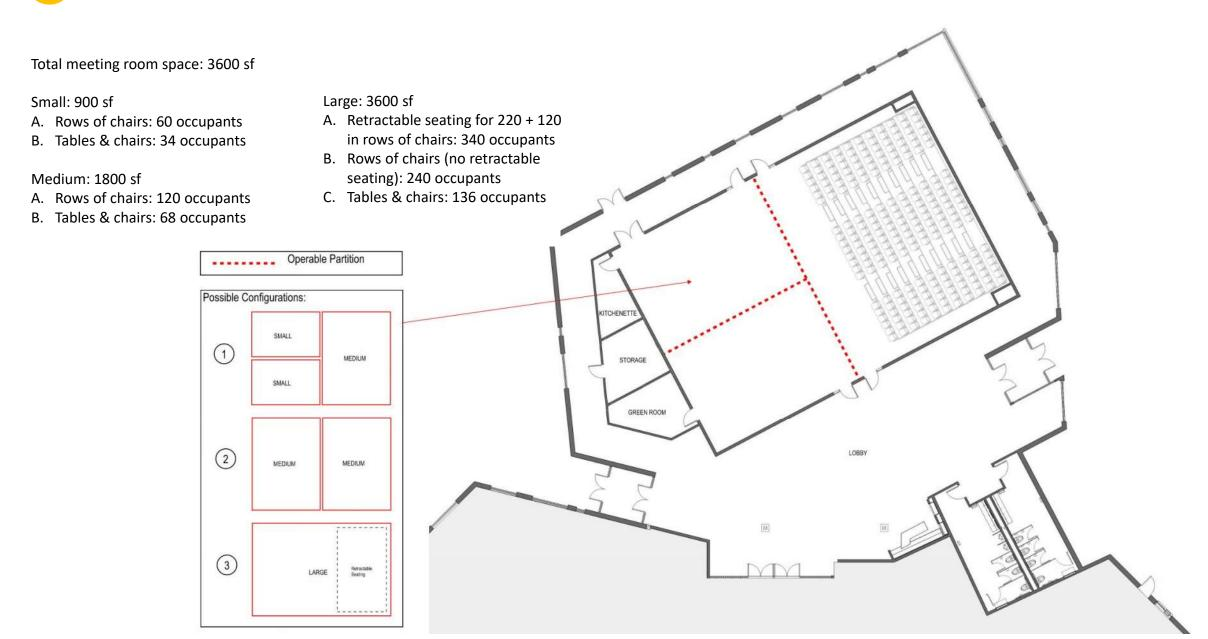
One "large" Community room: 1624sf One "small" Community room: 562sf Total: 2186 sf



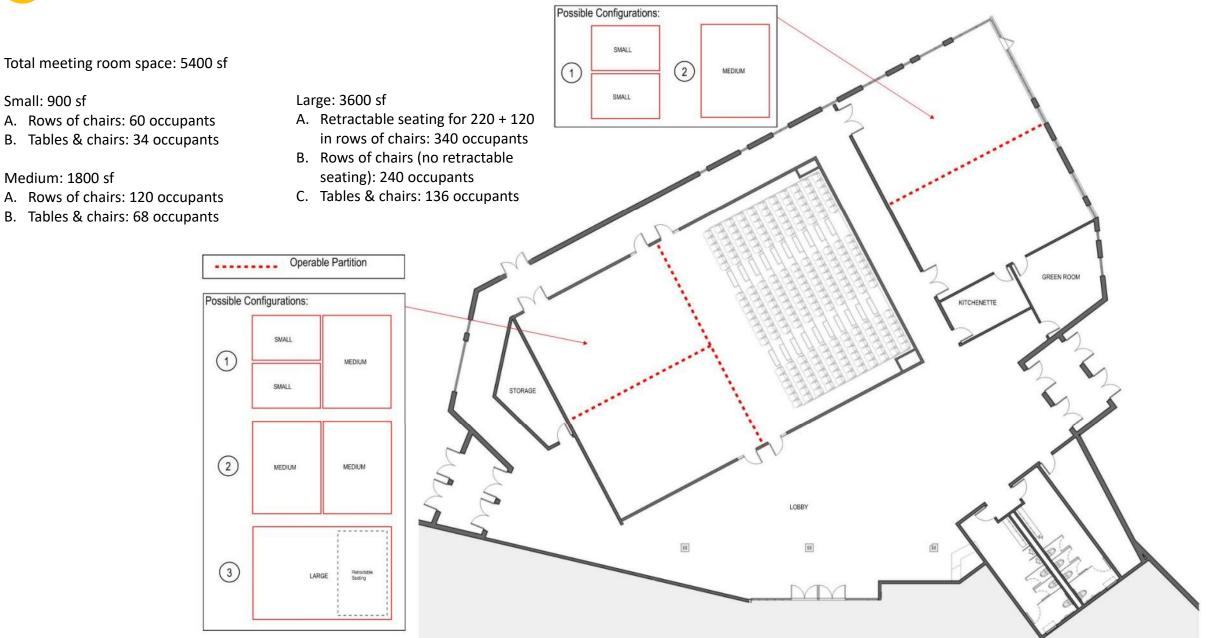
rows of chairs: 37 occupants tables & chairs: 22 occupants




Community Addition: Opt 1 – "Smaller"



Community Addition: Opt 2 – "Larger"



COST



Cost Overview

Sub total Construction Cost - Renovations & Additions	\$12,711,345
Site	\$2,557,508
General conditions, overhead & profit, phasing premium, design contingency, bid contingency, escalation)	\$8,107,752
construction manager fees	\$1,200,134
Construction contingency	\$1,920,216
FF&E	\$1,761,750
Total Project Construction Cost:	\$28,258,706
Other items to consider	
Rock excavation, provisions for unstable soils, soil remediation	
Site testing	
Moving costs	
Design fees	

Next Steps

- Cost estimate to determine project cost and Bond need.
- Community outreach.
- Schematic Design phase completion end of October.