Planning Study Concept Design

BOARD MEETING February 13TH, 2023





AGENDA

Hello.

GOAL OF THIS MEETING

REVIEW KEY PRIORITIES & PURPOSE

CONCEPT DESIGN PRESENTATION

NEXT STEPS





Confirm the vision for the Bethlehem Public Library that encapsulates the critical successes of the project.

Establish next steps, send out planning study report.

KEY PRIORITIES

What are the critical items that define the success of the project?

Planning Study Goals Initial Objectives

- Demolish the 59 Borthwick house and investigate potential library uses for the property.
- Add a large auditorium type space to the library outside the existing footprint. (250 person)
- Address parking and building accessibility/distance to the interior of the library.
- Address the icing problems on the plaza either by redesigning it or moving the building entrance closer to the parking lot and eliminating some of it.
- Abate the popcorn ceiling asbestos ceiling in the hallway.
- Address interior fit and finish for the library including carpeting.

KEY PRIORITIES Critical to success Create a **safer** exterior environment that is more **accommodating** to patrons and library activities, has clear vehicle and pedestrian traffic patterns, and a more **prominent entry**.

To be considered the port in a storm for our community members, and a valued **community support partner**.

Create an easily accessible addition that caters to the library and community **program needs** and accommodates multifunctional, **flexible** spaces, and increases patron **capacity to a minimum of 250**.

Providing adequate space to ensure that multiple demographic needs of patrons are accommodated in functional spaces customized to their intended use and program needs, while cohesively integrating efficient employee operational spaces.

PURPOSE

What is the BPL community striving to accomplish and why?

Project Purpose.

To position the Bethlehem Public Library as a community resource that is accessible to all, offering modern programming in a mindful environment that's nestled within the fabric of the community.

Designed in a way that's welcoming, simple to navigate, modern, and adaptable to a variety of programs, both inside the library and throughout the site.

Optimizing the library so that both patrons and staff have cohesive environments to suit their evolving needs, and to support the next generation of collaboration, discovery, and learning.

REVIEW:

Design Selection

Exploring the interaction between the site & the building.

OPTION THREE HYBRID

Split the Middle (3) + A New Front (4)

SPLIT THE MIDDLE HYBRID

INTERIOR SPACE LEGEND

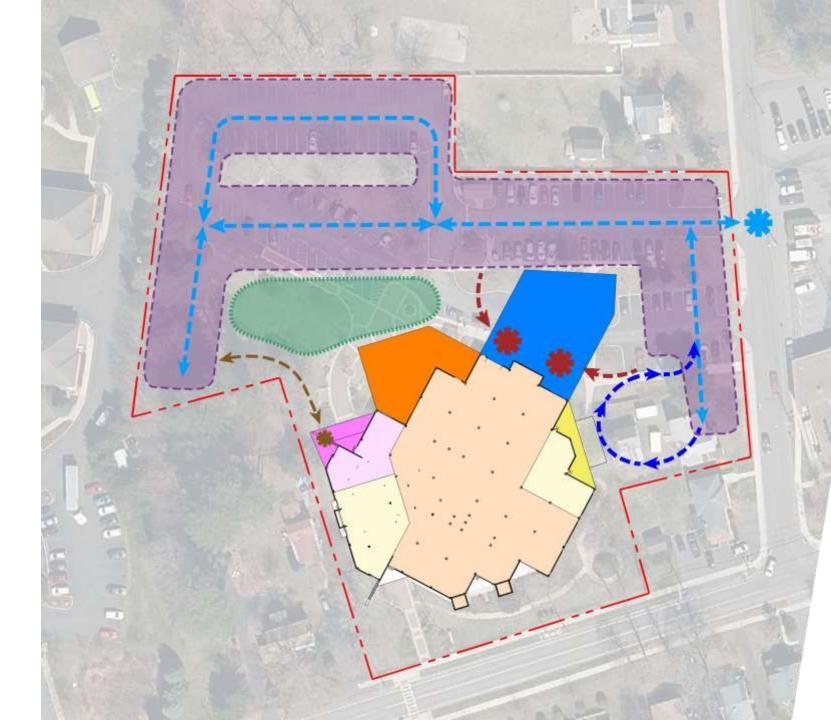




ESTIMATED

170 Parking spaces

6,000sf of outdoor green space to accommodate 240 people



SPLIT THE MIDDLE Design Refinement

Incorporating feedback, project objectives, & site considerations.



SPLIT THE MIDDLE Floorplan Overall - Site

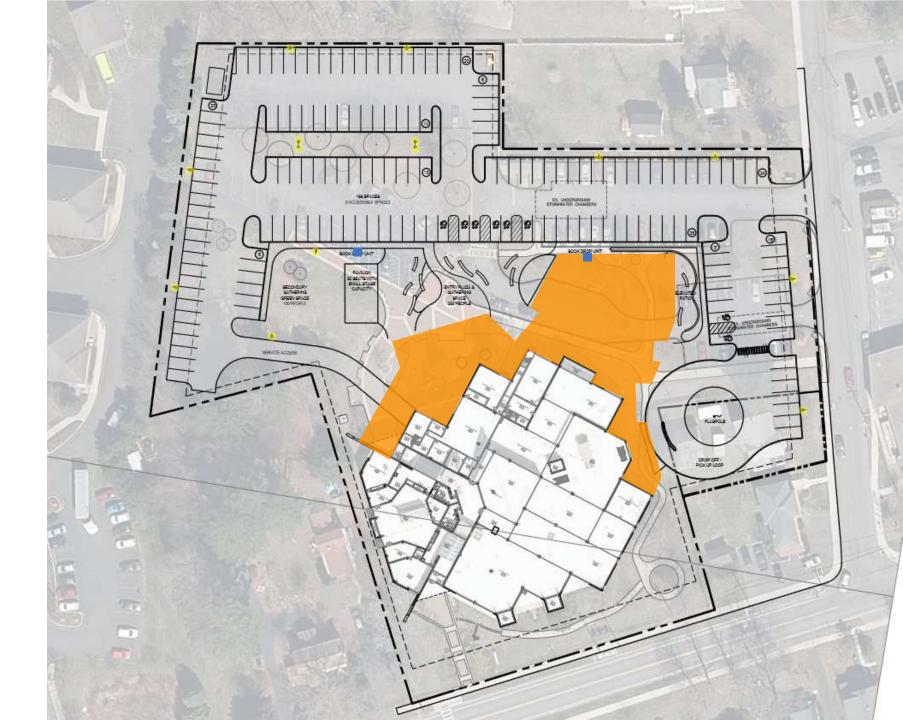
168 Parking Spaces 8 Accessible Spaces

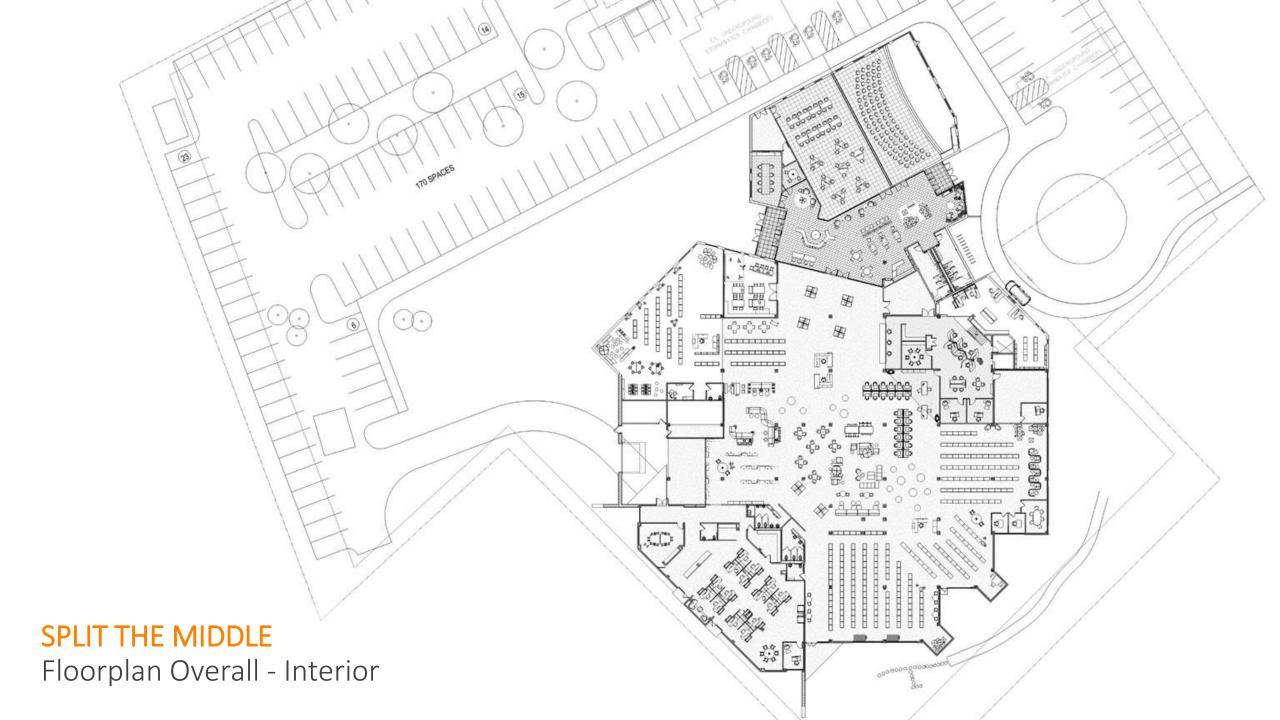
6,000sf of outdoor green space to accommodate 250 people

Outdoor Pavilion seats 50 people Green Space Gathering 100 people Entry plaza 250 people

□ Relocated Transformer

- Mobile Book Drops
- Lighting locations





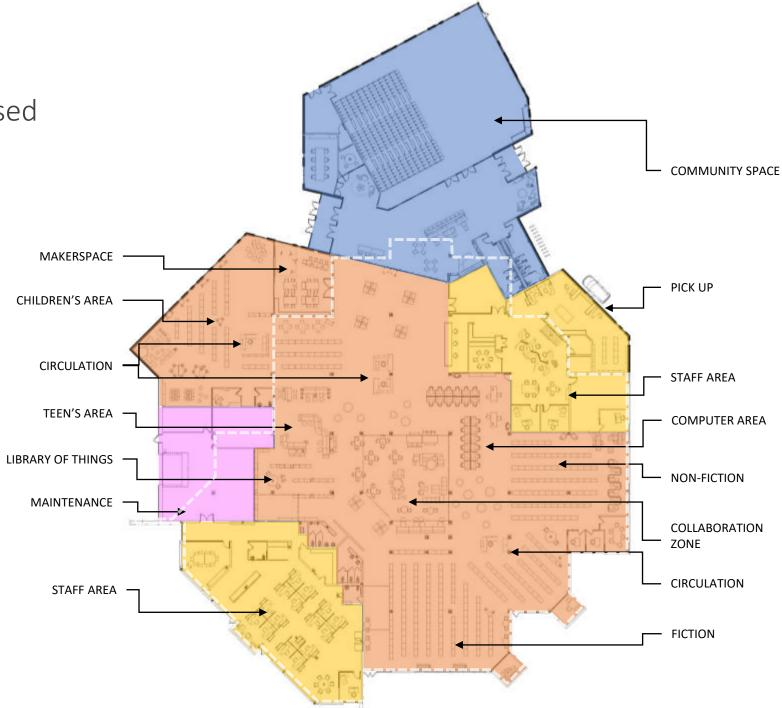
SPLIT THE MIDDLE Floorplan Program Zones - Proposed

NEW and RENOVATED SPACE sq.ft.

	Existing	New
Additions	-	15,500
Renovations	24,800	-

PROGRAM INCREASES sq.ft.

	Existing	New
Community	2,377	6,111
Main Library	16,500	24,200
Staff Areas	5,900	11,400
Maintenance	2,000	2,500



COMMUNITY ROOM PRECEDENTS

Products and inspiration influencing the design & layout of the community space



Static Stage Option



Café Area in vestibule



Room Divider Skyfold

COMMUNITY ROOM PRECEDENTS

Products and inspiration influencing the design & layout of the community space

Hydraulic Stage Option





Skirts are available to hide the hydraulic system



Retractable Seating Fully extended with safety rails

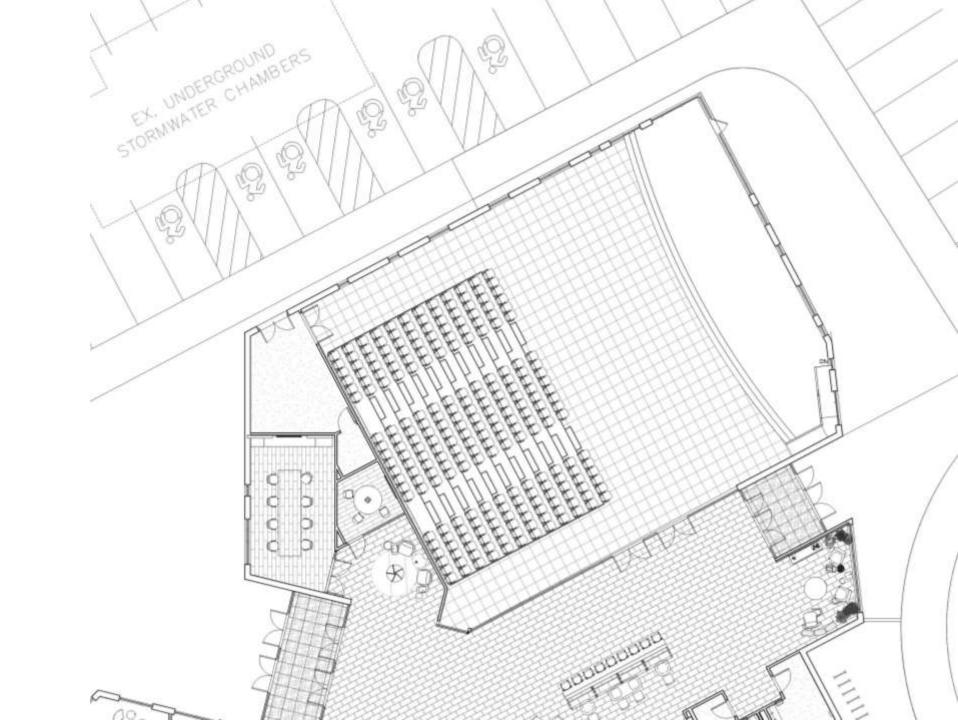
Retractable Seating Partiallyclosed view, available in a number of finishes



Floorplan Enlarged Community Room

Performance Setup Telescoping Seats

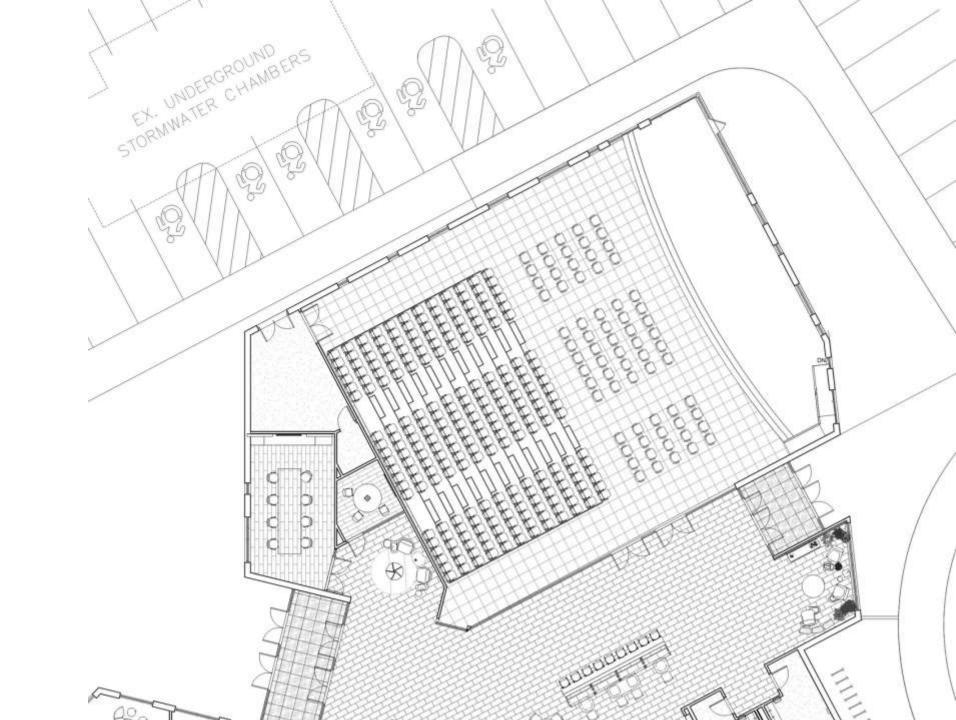
Accommodates 240 people



Floorplan Enlarged Community Room

Presentation Setup Telescoping Seats & Chairs

Accommodates 310 people



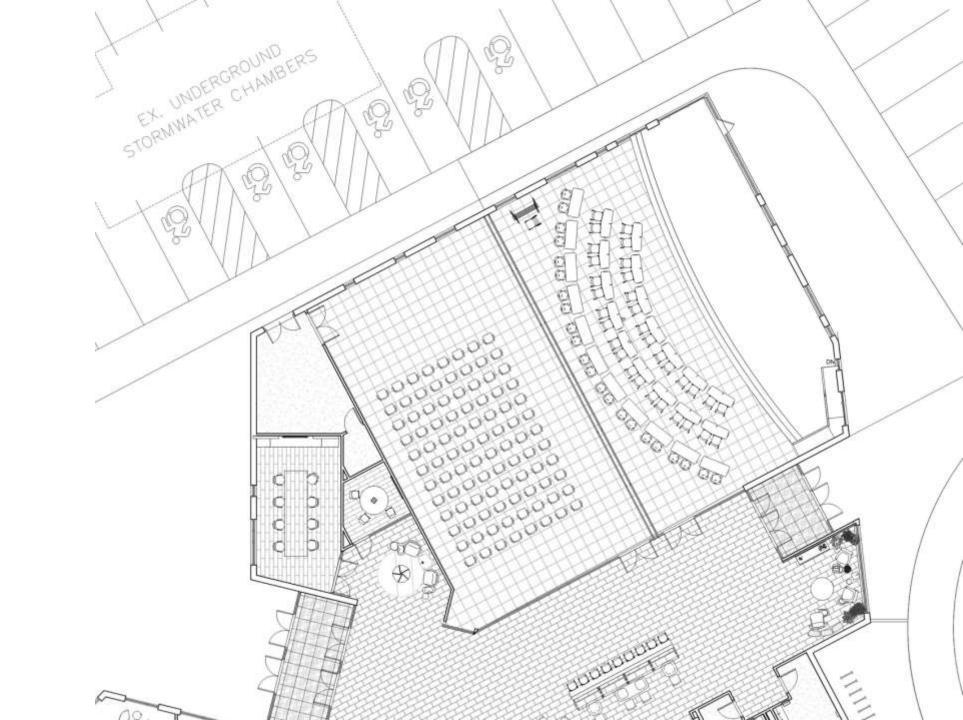
Floorplan Enlarged Community Room

Small Lecture ½ Room Individual Seats

Accommodates 96 people

Individual Instruction ½ room Team tables with seats

Accommodates 54 people



Floorplan Enlarged Community Room

Group Learning ½ Room Tables & Chairs

Accommodates 53 people

Lecture ½ room Seats Only

Accommodates 85 people



Renderings

Split the Middle

Current Views Delaware Ave









Current Views Borthwick Ave



















Interior Views Entrances















Site	LS	\$2,100,000
New Construction	15150 gsf	\$7,852,500.00
Renovations	24800 nsf	\$6,140,000.00
Demolish house	LS	\$85,000.00
Hazardous Material Abatement	LS	\$185,000.00
Building Envelope Improvements	LS	\$175,000.00
Total Construction Cost		\$16,537,500.00
FF&E	39150 nsf	\$1,761,750.00
Escalation & Soft costs (fees, CM cost,		
testing, etc)		\$4,795,875.00
Total Project Cost	\$23,095,125.00	

BUDGET REVIEW

Order of Magnitude Cost

Next Steps...

- Planning Study Conclusion
- Provide Planning Study Report
- Determine project scope to proceed with into Design





Thank You



